



GILBERT® AMERICAN FLYER Trains and Accessories



SUGGESTED RETAIL \$27.50

No. 20405 DOCKSIDER FREIGHT

Brand new 0-6-0 switcher locomotive, with real smoke and choo-choo sounds, hauls box car, B & O hopper and caboose. Loco has knuckle couplers front and rear and is Pull-Mor Power equipped. Set includes 40 watt transformer and 12 track sections. 2 ft., 6 in. long.



SUGGESTED RETAIL \$24.95

No. 20410 FLYING FREIGHTER

Rugged, powerful and colorful. An ideal beginner set, complete with a scale model of famous Baldwin all-purpose locomotive, with Pull-Mor Power and front-and-rear couplers. Hauls gondola, reefer and caboose; set includes 40-watt transformer and 12 track. 2 ft., 9½ in. long.



SUGGESTED RETAIL \$29.95

No. 20415 BLACK DIAMOND FREIGHT

Replica in miniature of steam locomotive seen on many roads today. Puffs real smoke, has choo-choo sounds, Pull-Mor Power and remote control. Cars include Lumber Car, Tank Car and Caboose, plus 40-watt transformer and 12 track. 3 ft., 4¾ in. long.



SUGGESTED RETAIL \$34.95

No. 20420 MOUNTAINEER WORK TRAIN

Big Value at moderate cost. Scale model work train features a 4-6-2 steam locomotive with real Smoke, choo-choo sounds and Pull-Mor Power. Rolling stock comprises hopper, Crane Car that can lift a car or loco, and Work & Boom Car. 40-watt Transformer and 14 track. 3 ft. 7¼ in. long.



SUGGESTED RETAIL \$37.50

No. 20425 KEYSTONE ROCKET FREIGHT

Just push the button and see this modern-as-tomorrow freight blast off its rocket into "outer space!" Pennsy switcher has smoke, choo-choo sounds, headlight and couplers at both ends. Cars include remote control Rocket Launcher, Floodlight and caboose. 40 watt transformer and 14 track. 3 ft., 4 in. long.

**D2073 LOCOMOTIVES SHOWN ABOVE
CAN ALSO BE BOUGHT SEPARATELY**

GILBERT® AMERICAN FLYER Trains and Accessories



SUGGESTED RETAIL \$42.50

No. 20430 SUNSHINE SPECIAL FREIGHT

Scale model copy of famous GM dual purpose locomotive heads up this colorful freight that features Walking Brakeman car, pipe car, State of Maine box, cement car and caboose. 40 watt transformer and 16 track included. 4 ft., 3¼ in. long.



SUGGESTED RETAIL \$44.95

No. 20435 METEOR FREIGHT

Surging power right at your fingertips with this big 12-wheel die cast steam locomotive that has smoke, choo-choo sounds and Pull-Mor Power. Freight string features new Canadian National box, new long Hopper, Mobilgas tank and Action Caboose, lighted. 50 watt transformer and 14 track. 4 ft. 1½ in. long.



SUGGESTED RETAIL \$49.95

No. 20440 HOT SHOT FREIGHT

Brand new! Seaboard R.R. Baldwin Diesel locomotive units, teamed up to pull 6 scale model freight cars. Powerful twin combine has Pull-Mor Power; all cars uncouple electrically. 50 watt transformer and 16 track included. 5 ft. 9¼ in. long.



SUGGESTED RETAIL \$49.95

No. 20445 NORTH COAST LIMITED

Smooth starts, power a-plenty and Pull-Mor for the grades! That's what this streamliner boasts, with its "A" unit Alco diesel and 4 scale model long cars. Complete outfit includes Billboard Horn (for whistle signals), 50 watt transformer and 16 track. 5 ft. 5¾ in. long.



SUGGESTED RETAIL \$54.95

No. 20450 TRAIL BLAZER FREIGHT

Hefty, rugged die-cast Pennsylvania K-5 locomotive, with Smoke, Choo-Choo sounds and built-in Whistle, pulls 8 freight cars, including new Penn Salt Chemical tank and illuminated caboose. Loco has Pull-Mor Power for fast runs and steep grades. Cars uncouple electrically. 18 track, 6 ft. 10½ in. long.

**LOCOMOTIVES SHOWN ABOVE
CAN ALSO BE BOUGHT SEPARATELY**


GILBERT® AMERICAN FLYER Trains and Accessories



SUGGESTED RETAIL \$54.95

No. 20455 MAINLINER ELECTRIC FREIGHT

What a train! Black, orange and white New Haven R.R. electric loco hauls 9 colorful cars: cattle, gondola, box, coal car, B & O box, Gulf tank, Great Northern box, New Haven box and lighted caboose. 18 track. 7 ft. 4½ in. long.



SUGGESTED RETAIL \$59.95

No. 20460 YARD KING SPECIAL


Never a train like it anywhere — a 13 car freight that almost meets itself at the crossover when set up as figure 8. Only American Flyer Pull-Mor Power could produce this great train. Loco is 0-8-0 switcher with Smoke and Choo-Choo. 26 track plus Cross-over. 10 ft. 7¾ in. long.



SUGGESTED RETAIL \$79.50

No. 20465 MISSOURI PACIFIC FAST FREIGHT

New, fast, loaded with appeal! Mighty Missouri Pacific diesel has TWO motors, Pull-Mor Power and built-in electronic horn. Cars feature operating log car, action caboose and all cars uncouple electrically. Set has 100 watt transformer and 18 track. 6 ft. 8¾ in. long.



SUGGESTED RETAIL \$79.50

No. 20470 N.Y. CENTRAL PACEMAKER

Giant Hudson 4-6-4 locomotive, with real puffing smoke, choo-choo sounds, built-in whistle and Pull-Mor Power heads up a long string of 7 freights, including piggy-back car, pipe car, reefer, automatic lumber car, cable car, B&M box and action caboose. 100 watt transformer and 18 track. 6 ft. 9¾ in. long.



SUGGESTED RETAIL \$79.50

No. 20475 MISSOURI PACIFIC EAGLE

Sleek, powerful and fast! That's the word for this slick streamliner that includes a double unit Alco diesel locomotive that has two motors, plus 4 illuminated passenger cars, 100 watt transformer and 18 track. 6 ft., 6¾ in. long.

**LOCOMOTIVES SHOWN ABOVE
CAN ALSO BE BOUGHT SEPARATELY**


GILBERT® AMERICAN FLYER Trains and Accessories



SUGGESTED RETAIL \$84.50

No. 20480 SANTA FE CHIEF FREIGHT

The train that has everything: three unit loco with 2 motors, built-in Diesel "Roar", electronic horn, Pull-Mor Power and 8 freights, including action caboose and operating milk car. A complete rail system with 20 track sections! 8 ft., 6 1/4 in. long.



SUGGESTED RETAIL \$84.50

No. 20485 UNION PACIFIC CHALLENGER

Mightiest steam freight made! Giant 4-8-4 "Northern" class loco, with real smoke, choo-choo sounds, electronic steam whistle and Pull-Mor Power, heads up 9 freight cars, featuring action caboose, rocket transport car and searchlight car. 20 track. 8 ft., 4 in. long.



SUGGESTED RETAIL \$84.50

No. 20083 SANTA FE SUPER CHIEF

Finest Diesel passenger train on the market! Three unit loco has two big motors, diesel "Roar", electronic horn and Pull-Mor Power. Each of 5 cars has illumination. No train made can match this one for speed, climb and power. 20 track included. 8 ft., 6 in. long.

**LOCOMOTIVES SHOWN ABOVE
CAN ALSO BE BOUGHT SEPARATELY**

"Safety-First" Transformers

 \$8.95 No. 22020	 \$11.95 No. 22030	 \$19.95 No. 22035	 \$19.95 No. 22040	 \$23.50 No. 22050
<p>No. 22020 TRANSFORMER 50 watts, 115 volts, 60 cycles A.C. Built-in circuit breaker, UL approved. 6 per carton. 16 lbs.</p>	<p>No. 22030 TRANSFORMER 100 watts, 115 volts, 60 cycles A.C. Automatic thermostatic circuit breaker built-in. UL approved. 6 per carton.</p>	<p>No. 22035 POWER CONTROLLER Brand new controller with 175 watt rating, 115 volts, 60 cycles, A.C. Has new style circuit breaker; when short occurs button pops up, breaking circuit. To re-establish, push button down—no cooling off period. Vertical hook-up terminals.</p>	<p>No. 22040 POWER CONTROLLER 110 watts, 115 volts, 60 cycles A.C. Circuit breaker built-in. Provides directional control. Green "on" light, red "short" light. UL approved. 6 per carton. 39 lbs.</p>	<p>No. 22050 POWER CONTROLLER 175 watts, 115 volts, 60 cycles A.C. Gives directional train control; has "Dead Man's" control. Built-in circuit breaker. Red "short" light, green "on" light. UL approved. 1 per carton, 8 lbs.</p>
		<p>No. 22060 DUAL POWER CONTROLLER 175 watts, 115 volts, 60 cycles A.C. Run two trains at same time! Has two circuit breakers, provides directional control. Has green "on" light, red "short" light. 1 per carton. 12 lbs.</p>	<p>No. 22080 DUAL POWER CONTROLLER 300 watts, 115 volts, 60 cycles A.C. Finest made! Runs up to 4 trains at once—2 at different speeds! 2 circuit breakers, directional control, volt meter, "on" and "short" lights. 1 per carton, 14 lbs.</p>	<p>No. 22060 DUAL POWER CONTROLLER \$29.95 No. 22060</p>
				<p>No. 22080 DUAL POWER CONTROLLER \$39.95 No. 22080</p>

To estimate the size transformer you'll need, use this rough rule-of-thumb:

THIS EQUIPMENT	REQUIRES THIS (approx)
Train with small locomotive	25 watts
Train with large locomotive	30-40 watts
Automatic accessories (crossing gates, semaphore, etc.).....	10-20 watts
Operating accessories (Log loader, coal loader, etc.)	20-40 watts
Each lamp	3 watts

GILBERT AMERICAN FLYER Trains and Accessories

Track Equipment



No. 26520 KNUCKLE COUPLER KIT
Convert old style couplers to knuckle type. Contains pair. 48 per carton. 3 lbs. **.95**

No. 26521 KNUCKLE COUPLER KIT (NOT ILLUS.)
Same as above except has 12 couplers. 24 per carton. 2 lbs. **\$2.95**



No. 26690 TRACK TERMINAL
Connect wires to track securely. 48 per carton. 2 lbs. **.25**



No. 26745 R.R. CROSSING
Intersect tracks. 10" long. 12 per carton. 9 lbs. **\$3.95**



No. 26700 STRAIGHT TRACK
2-rail "T" track, 10" long. 144 per carton. 18 lbs. **.30**



No. 26720 CURVED TRACK
10" long. 48 per carton. 6 lbs. **.30**


No. 23021 GRASS
Imitation, realistic. Approx. 1/3 lb. in bag. 50 per carton.

No. 23022 GRAVEL
For roads, parks, etc. 25 per carton. 35 lbs.

No. 23023 COAL
Imitation anthracite for cars, coal loaders, 25 per carton. 19 lbs.

No. 23024 RAINBOW WIRE
Colors permit tracing wires on layout. 4 wires, each 25'. 12 per carton. 6 lbs. **\$2.95**

\$17.95



No. 26760 REMOTE CONTROL SWITCHES
Positive electric action. Pair, 3 per carton. 10 lbs.

\$9.95



No. 26744 MANUAL SWITCHES
Control lever works by hand. 10" long. 6 per carton. 14 lbs. Pair only.



No. 26726
Half Section Straight Rubber Roadbed. **.30**



No. 26727
Half Section Curved Rubber Roadbed. **.30**



No. 26746 RUBBER ROADBED
Straight section, 10". 48 per carton. 9 lbs. **.30**



No. 26747 RUBBER ROADBED
Curved section, 10", 48 per carton. 8 lbs. **.30**

\$1.95



No. 26748 RE-RAILER
Puts on car wheels automatically. 10" long. 12 per carton. 4 lbs.

\$1.95



No. 26749 BUMPER
Snaps on track. Recoil spring, light. Includes 10" track. 6 per carton. 3 lbs.



No. 26751 PIKE PLANNER
Lay out track systems scientifically. 12 per carton. 4 lbs. **\$1.50**

NOT ILLUSTRATED

No. 26670 TRACK TRIP
12 per carton. 1 lb. **\$1.95**

No. 26691 TRACK PINS
12. 144 per carton. 1 lb. **.15**

No. 26692 FIBER PINS
4. 48 per carton. 2 lbs. **.15**

No. 26693 TRACK LOCKS
Pkg. of 14. 144 per carton. 2 lbs. **.15**

\$3.95



No. 26752 REMOTE CONTROL UNCOUPLER
Includes track. 6 per carton. 3 lbs.

\$1.95



No. 23026 SERVICE KIT
Contains cleaner, oil, grease, brush, etc. 12 per carton. 11 lbs. **\$1.95**

.60



No. 23027 TRACK CLEANING FLUID
Removes dirt, oil, grease, inhibits rust. 24 per carton. 21 lbs. **.60**

No. 26710 HALF SEC. STRAIGHT TRACK
48 per carton. 3 lbs. **.30**

No. 26761 LEFT SWITCH
Remote control. 6 per carton. 11 lbs. **\$9.95**

No. 26762 RIGHT SWITCH
Remote control. 6 per carton. 11 lbs. **\$9.95**

No. 26730 HALF SEC. CURVED TRACK
48 per carton. 3 lbs. **.30**

.75



No. 23021

.40



No. 23022

.50



No. 23023

\$1.00
No. 23025



No. 23025 SMOKE CARTRIDGES
Produces locomotive smoke. Doz. Harmless. 36 per carton. 5 lbs.

LAMPS
27440, clear. 27441, red. 27443, green. 27444, clear. 27452, clear. 27453, clear. 27455, red. 27458, clear. 27461, clear. 27460, Asst. of 54 lamps. 36790 clear. **27460**

\$16.50

ALL PRICES SUGGESTED RETAIL

GILBERT® AMERICAN FLYER Trains and Accessories


Action Accessories



\$17.95

No. 23787 LOG LOADER


Watch lumberman pick up big log, carry it to ramp top and unload it into car (not included), then return for another load. Fun! 9 $\frac{3}{8}$ " long, 6 $\frac{1}{4}$ " wide, 8 $\frac{1}{2}$ " high. 1 per carton. 5 lbs.



\$12.95

No. 23796 SAWMILL

By remote control log is "sawed" into lumber and loaded onto car (not included) by lumberman. 11" long, 7" wide, 7" high. 6 per carton. Weight 16 lbs.




\$19.95

No. 23785 COAL LOADER

Scoop carries coal from bin to trolley, from which it unloads into car. 14" high, base 5" square. Cars not included. 1 per carton. 5 lbs.

No. 23779 OIL DRUM LOADER

Outstanding! Louis the Loader picks up barrel at ramp, carries it on truck to car, unloads it. Continuous action. Car not included. 8 $\frac{3}{4}$ " by 8 $\frac{1}{2}$ " by 5 $\frac{1}{2}$ ". 1 per carton. 3 lbs.




\$14.95



\$9.95

No. 23789 STATION & BAGGAGE SMASHER


Baggageman trundles cart back and forth automatically. 10" long, 7 $\frac{1}{4}$ " wide, 4 $\frac{3}{4}$ " high. 3 per carton. 8 lbs.



No. 23791 COW-ON-TRACK

Press remote control button and Bossy wanders onto track, stopping train. Another button brings her back, while train continues. 6 per carton. 2 lbs.


\$6.95



\$17.95

No. 23771 STOCKYARD & CAR

Cattle mill about in corrals. Open gate and they march up ramp into car. Steers then unload selves from car to corrals again. Car 7 $\frac{7}{8}$ " long. Yard 11" long, 10 $\frac{1}{2}$ " wide, 2 $\frac{3}{8}$ " high. 3 per carton. 13 lbs.



No. 26782 R.R. TRESTLE

Rises to 4 $\frac{1}{2}$ ". 24 trestles, 26 track locks. 6 per carton. 14 lbs.

\$7.95

ALL PRICES SUGGESTED RETAIL

GILBERT® AMERICAN FLYER Trains and Accessories

Accessories



\$19.95

No. 23786 TALKING STATION

Stops train automatically, then plays R.R. sounds, after which train resumes trip. 10" long, 7¼" wide, 4¾" high. 1 per carton. 4 lbs.



\$9.95

No. 23780 GABE THE LAMPLIGHTER

Watch Gabe perform! Press remote control button and Gabe climbs up ladder, step at time. When floodlight turned on, Gabe slides down ladder quickly, ready for another trip. 11½" high. 6 per carton. 6 lbs.



\$4.95

No. 23788 SUBURBAN STATION

Highly detailed. Green roof, gray platform, 10" long, 7" wide, 4¾" high. 3 per carton. 6 lbs.



\$4.95

No. 23586 WAYSIDE STATION


Steel base, die-cast supports. Lighted. Figures incl. 12" long. 6 per carton. 11 lbs.

No. 23598 RECORD

For replacement in Talking Station, R.R. sounds. 4¾" dia. 6 per carton. 1 lb.



.75



\$7.95

No. 23561 BILLBOARD HORN

Sound Diesel blasts by remote control. 7½" long. 6 per carton. 8 lbs.



\$7.95

No. 23568 WHISTLING BILLBOARD

Blow steam loco whistles at touch of button. 7½" long. 6 per carton. 8 lbs.



\$6.95

No. 23596 WATER TANK

Spout lowers by remote control. 11" high, 6" diam. 6 per carton. 15 lbs.



\$5.95

No. 23774 FLOODLIGHT TOWER

4 floods cast realistic glow. 11½" high. 6 per carton. 6 lbs.



\$4.95

No. 23772 WATER TOWER

See water pumped into tank! 12¾" high. 6 per carton. 6 lbs.



\$4.95

No. 23769 BEACON

Red, green lights revolve automatically. 12" high. 6 per carton. 8 lbs.



\$3.95

No. 23590 CONTROL TOWER

Interior lighted; doors open. 6½" high, base 2½" sq. 12 per carton. 5 lbs.

No. 23571 TRUSS BRIDGE

Steel base, molded sides. 10" long. 12 per carton. 9 lbs.

\$1.50



ALL PRICES SUGGESTED RETAIL

GILBERT® AMERICAN FLYER Trains and Accessories



No. 23760 HIGHWAY FLASHER
Train nears and lights flash. 5" high
6 per carton. 4 lbs.



No. 23750 TRESTLE BRIDGE
Heavy, rolled steel. 17¾" long, 8¼"
high. 2 per carton. 7 lbs.

\$5.95



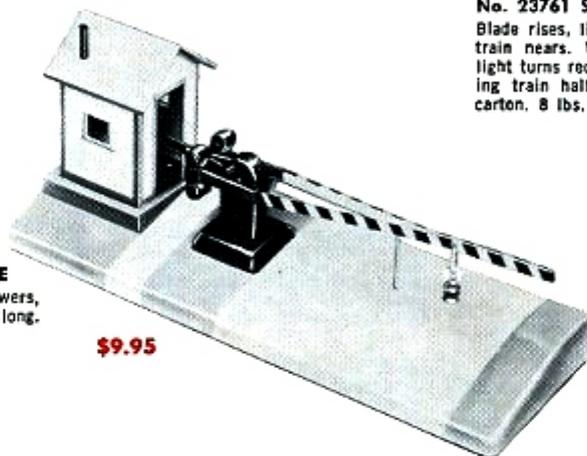
No. 23761 SEMAPHORE
Blade rises, light turns green when
train nears. When train goes by,
light turns red, blade drops, follow-
ing train halts. 7½" high. 6 per
carton. 8 lbs.

\$9.95



\$5.95

No. 23759 BELL DANGER SIGNAL
Bell sounds when train nears, lights
flash. 5" long. 12 per carton. 9 lbs.




No. 23600 CROSSING GATE
Train approaches and gate lowers,
light goes on, bell rings. 9" long.
6 per carton. 7 lbs.

\$9.95



\$3.95

No. 23249 TUNNEL
Natural colors. 11½" long. 6 per
carton. 22 lbs.



No. 23581 GIRDER BRIDGE
Rugged die-cast bridge. 10" long.
4 per carton. 7 lbs.


\$2.75

No. 23778 LAMPS
3 to set, each 5½" high. 12 per
carton. 5 lbs.

\$3.00



Cars



No. 24116 GONDOLA
Roomy loading area. 8". 4 per carton. 6 lbs.

\$4.50




No. 24309 TANK CAR
Aluminum finish, GULF emblem. 7½". 4 per car-
ton. 4 lbs.

\$5.50



No. 24516 LUMBER CAR
Heavy chassis, black finish. 8¾". 4 per carton.
4 lbs.

\$5.95



No. 24209 CEMENT CAR
Full and authentic detail. Gray. 6½". 4 per car-
ton. 3 lbs.

\$4.95



No. 24313 TANK CAR
3 domes, aluminum finish. 7½". 4 per carton.
6 lbs.

\$5.95




No. 24519 FLAT CAR
Depressed center carries reel. 10½". 4 per car-
ton. 4 lbs.

\$5.95




No. 24206 HOPPER
Has famous Burlington insignia. Detailed. 6½".
4 per carton. 4 lbs.

\$4.95



No. 24316 TANK CAR
New Mobilgas lettering, colors. 7¾". 4 per car-
ton. 4 lbs.

\$5.95



No. 24543 CRANE
Hook raises and lowers, boom operates, cab swiv-
els. 12½". 4 per carton. 4 lbs.

\$7.95

ALL PRICES SUGGESTED RETAIL

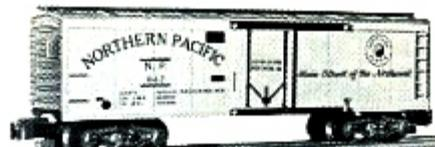
GILBERT® AMERICAN FLYER Trains and Accessories




No. 24213 WABASH HOPPER **\$4.50**
Jet black, white lettering. 6½". 4 per carton. 3 lbs.



No. 24219 WESTERN MARYLAND HOPPER **\$4.50**
Realistic finish with accurate Western Maryland R.R. lettering and markings. 6¾" long. 4 per carton, 2 lbs.



No. 24409 REEFER **\$4.95**
Orange sides; tuscan ends, roof. Doors slide open. 7¾". 4 per carton. 4 lbs.



No. 24413 AMERICAN REEFER **\$5.95**
Silver roof, ends; yellow sides. Doors open. 8". 4 per carton. 4 lbs.




No. 24619 CABOOSE **\$6.95**
Same as 25036 but without action trainman. 4 per carton. 4 lbs.




No. 24546 WORK & BOOM **\$6.95**
Old reliable of the work train. 8¾". 4 per carton. 2 lbs.

Action Cars



No. 25003 LOG UNLOADING CAR **\$7.95**
Logs spill out at touch of button. 6¾". 4 per carton. 5 lbs.




No. 25016 LUMBER UNLOADING CAR **\$7.95**
By remote control Moe and Jojo unload car. 8¾". 4 per carton. 3 lbs.




No. 25052 ACTION ILLUMINATED CABOOSE **\$8.95**
Bright, colorful caboose with silver finish. Action trainman. "Radio Equipped" lettering. 7" long. 4 per carton, 5 lbs.



No. 24419 CANADIAN NATIONAL REEFER **\$5.95**
One of the colorful standbys on Canada's great freight fleet. Sliding doors. 7¾" long. 4 per carton, 3 lbs.



No. 25019 MILK CAR & PLATFORM **\$8.95**
Milkman unloads cans by remote control. Car 8". 4 per carton. 6 lbs.



No. 25042 ACTION BOX CAR **\$7.95**
Busy trainman tosses out barrels each time button is pressed. 7¾". 4 per carton. 6 lbs.




No. 25025 DUMP CAR **\$8.95**
Body tilts, sides lower. 6¾". 4 per carton. 5 lbs.



No. 25031 ACTION CABOOSE **\$7.95**
Trainman pokes out head when train stops, returns when it starts up. Car lighted. 6". 4 per carton, 3 lbs.




No. 25049 WALKING BRAKEMAN CAR **\$7.95**
Smitty strides back and forth automatically. 7¾". 4 per carton. 5 lbs.



No. 24529 FLOODLIGHT CAR **\$7.95**
Light swivels and tilts. Car 10½". 4 per carton. 4 lbs.



No. 24533 TRACK CLEANING CAR **\$6.95**
Leading wipers clean, trailing wipers dry. 10½". 4 per carton. 3 lbs.



No. 24536 PIGGY-BACK CAR **\$6.95**
Latest thing in railroading. 8¾". 4 per carton. 4 lbs.

ALL PRICES SUGGESTED RETAIL

GILBERT® AMERICAN FLYER Trains and Accessories



No. 24626 NEW CABOOSE **\$5.95**
The tried and true reliable of any freight drag — with radio equipment and yellow finish. Illuminated. 6" long. 4 per carton; 2 lbs.




No. 24539 NEW HAVEN R.R. PIPE CAR **\$5.95**
Hauling pipes for big drainage or irrigation projects requires special cars. 8¾" long. 4 per carton, 3 lbs.



No. 25045 ROCKET LAUNCHER CAR **\$9.95**
Rocket flies into space by remote control! 8¾". 4 per carton. 3 lbs.




No. 24216 UNION PACIFIC LONG HOPPER **\$5.95**
Replica in miniature of the super long hopper car. 8¾" long. 4 per carton, 2 lbs.




No. 24553 ROCKET TRANSPORT CAR **\$5.95**
Here's the car that keeps pace with the age of supersonics! Two colorful rockets, in tandem. 8¾" long. 4 per carton, 2 lbs.



No. 24319 PENN. SALT CHEMICAL CAR **\$5.95**
New chemical car. Accurate detail and Pennsylvania Salt lettering and colors. 7¾" long. 4 per carton, 2 lbs.




No. 24963 CAR ASSORTMENT **\$29.95**
The greatest passenger and action car bargain ever! Includes Mail Pick-up Car, Action Observation Car, Baggage and Club Car with illumination and illuminated Pullman Car. 1 per carton, 4 lbs.




No. 24006 GREAT NORTHERN **\$4.95**
Elaborate detailing. Doors open. 7¾". 4 per carton, 6 lbs.



No. 24026 BOX CAR **\$5.95**
Black & silver Central of Ga. colors. Sliding doors. 8". 4 per carton, 4 lbs.



No. 24043 B & M BOX CAR **\$5.95**
Bright new blue-and-black finish. Doors slide open. 7¾". 4 per carton, 4 lbs.



No. 24416 NORTHWESTERN REEFER **\$5.95**
One of the key cars is the reefer and this one is a beauty. 7¾" long. 4 per carton, 3 lbs.




No. 24029 MAINE BOX CAR **\$5.95**
Red, white, blue — colorful! Sliding doors. 8". 4 per carton, 4 lbs.




No. 24076 CATTLE CAR **\$5.95**
Striking yellow and silver. Sliding doors 8". 4 per carton, 4 lbs.



No. 24016 BOX CAR **\$4.95**
Yellow sides, familiar M.K.T. lettering. Doors open. 7¾". 6 per carton, 4 lbs.



No. 24033 BOX CAR **\$5.95**
Blue, yellow, gray. Doors open. 8". 4 per carton, 4 lbs.



No. 24109 PIPE CAR **\$5.50**
Molded pipes aboard C&O gondola. 8". 4 per carton, 4 lbs.



No. 24023 BOX CAR **\$5.95**
Colorful B&O finish. Sliding doors. 8". 4 per carton, 4 lbs.



No. 24036 NEW HAVEN BOX CAR **\$5.95**
Orange and black beauty! Doors slide open. 8". 4 per carton, 4 lbs.



No. 24113 CONTAINER CAR **\$5.50**
Carries vats of "chemicals." 8". 4 per carton, 6 lbs.

ALL PRICES SUGGESTED RETAIL